3 Phase Current Balance Protection

A three phase current balance protection relay continuously monitors a three phase AC current through current transformers, tripping upon an unbalanced load condition. The output relay trips when the monitored current is outside of the user adjustable limit and the LED ceases to illuminate indicating a fault condition.

The trip point is adjustable from 3% to 20% of the nominal current through the front control knob. The relay also has a built-in time delay, adjustable from 0.1 to 10 seconds, used to avoid nuisance tripping.

The output relay is set to de-energise in the unbalanced condition ensuring the protection relay is failsafe. The relay is auxiliary powered and is available with either a normally open or normally closed relay output.



Models Available

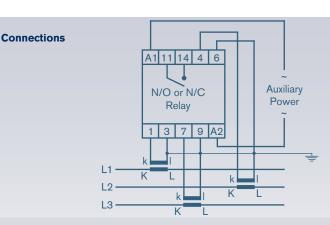
CST-100 Three Phase Current Balance

Product Features

- Protects against: Unbalance in three phase loads
- LED indication
- Adjustable 0.1-10 second delay

For dimensions see page 3

For 3 phase current monitoring and protection against unbalanced loads



Ordering information

Code	Relay Type	Nominal Current / Aux.	Output
CST-100	Three Phase Current Balan	ce –	-
Specify	-	1A or 5A from a CT	-
Specify	-	110, 230, 380, 400 or 415V	ac –
Specify	-	24, 48Vac	_
N/O	_	Normally Open	Relay Output
N/C	_	Normally Close	d Relay Output
Example	CST-100	5A, 230Vac	N/O

Specification

- Input Current, In:
- 1A or 5A from CT
- Calibrated Scale:
- 3 to 20% (adjustable)

Time Delay:

- 0.1 to 10 seconds (adjustable)
- Frequency:
- 50/60Hz (400Hz upon request)

Overload:

- 2 x *In* continuous
- 10 x In for 3 seconds

Auxiliary Supply:

- 110, 230, 380, 400 or 415Vac (±15%)
- 24, 48Vac (±15%)

Burden:

Current circuit < 0.5VA
Auxiliary supply < 2VA

Low Current Lockout:

- Non-operational below 0.2A
- Weight:
- 300g

General Specification

Reference Standards

Performance:

IEC 144 / BS 5420 / VDE/VDI 0435 / IEC 947 / EN60947

Environmental

Calibration Temperature:23°COperating Temperature:0°C to 60°CStorage Temperature:-10°C to 70°CTemperature Coefficient:±0.03%/ °CRelative Humidity:0 - 95% non-condensing

Relay Output

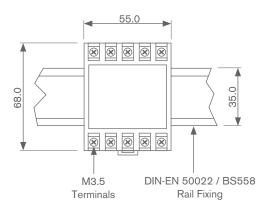
Relay Type:	Single pole change-over
	(Except CST-100 has single pole normally open or normally closed)
	(Double pole change-over available on some models as as option)
Contact Rating:	5A @ 250Vac (non-resistive), 1A @ 125Vdc (resistive)
Contact Life:	1,000,000 at 5A, 10,000,000 at 1A
Mechanical Life:	2,000,000 operations
Dielectric Strength:	4kV coil/contact, 1kV contact/contact
Optional Time Delay:	0.3-10 sec, 1-30 sec, 2-60 sec, 3-100 sec or 10-300 sec (delay on fault or reset)
	(Note if the voltage supply to the protection relay falls below 75% of the nominal
	the timer will fail to operate and the relay will trip instantaneously upon fault)

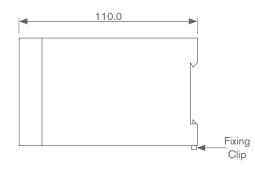
Enclosure

Enclosure:	Flame retardant black ABS plastic with screw type terminals
Enclosure Code:	Case IP50, terminals IP10 to IEC529 and BS5490
Insulation Test:	2kV rms 50Hz 1min (to IEC 414) between Input / Case / AC Auxiliary
Mounting:	35mm DIN rail (DIN-EN 50022)
Markings:	CE marked

Specification subject to change without notice.

Dimensions





3