

# PD-C 360i/24

Order description

Item number

GTIN

PD-C 360i/24 white

EP10428067

4015120428067





















#### **Product description**

- Presence detector with 360° field of detection For ceiling mounting
- Range of up to 24 m in diameter at a recommended installation height of 3 m for use in offices, classrooms and board rooms, for example, and passageways with natural lighting
- Ideal for use in areas with ceilings of up to 10 m, such as sports halls, warehouses etc.
- 16 A high-performance relay (tungsten pre-contact)
- Default settings ensure immediate operability

Installation type	Recessed mounting
Mounting location	Ceiling
Conformity	CE, RoHS, WEEE
Field of detection	360°
Protection type	recessed-mounted IP 20, IP 20/IP 54 with surface-mounted box (order separately), IP 20 as recessed ceiling-mounted version (order installation set separately)
Dimensions	Height/Depth 46 mm, Ø 108 mm
Power consumption	0,3 W
Range	24 m
Light measurement	mixed light
Level of brightness	approx. 5 - 2,000 lux
warranty	5-year
Installation dimension	Installation depth 24 mm, Ø 60 mm
Housing material	UV-stabilised polycarbonate
Protection class	II
Permissible ambient temperature	-25 °C+50 °C
Relative humidity	5 - 93 %, non-condensing
Colour	white, similar to RAL 9010

Weight	265 g
Terminal	2,5 mm² / 1,5 mm²
Recommended installation height	3 m
Max. mounting height	10 m
Number of light channels	1
Slave input	yes
Max. number of slave detectors	10
Fully automatic	yes
Semi-automatic	yes
Impulse feature	yes
Channel 1	Lighting
Interface	Switching
Contact	make contact/non-floating
Switching capacity channel 1	230 V AC 50 Hz, 16 A relay, 2300 W/10 A (cos phi = 1), 1150 VA/5 A (cos phi = 0.5)
In-rush current	800 A / 200 μs
Switch-off delay time	impulse/approx. $1 \text{ minute} - 30 \text{ minutes}$
Master/slave function	false
Constant lighting control	false
Manual override	yes

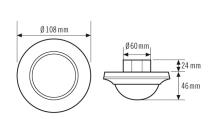


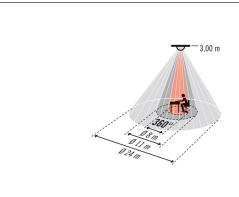
# PD-C 360i/24

Order description Item number GTIN

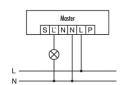
PD-C 360i/24 white EP10428067 4015120428067

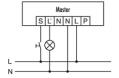
## Dimensional drawing Field of detection





### Circuit diagram Circuit diagram





Standard operation

Standard operation with additional control by means of a closing button. If required, the light can be manually switched on or off with the button.

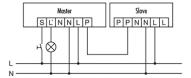


# PD-C 360i/24

Order description GTIN Item number

PD-C 360i/24 white EP10428067 4015120428067

Circuit diagram



Master/slave connection:
The master device controls connected systems according to the programmed settings.
The sole purpose of the slave devices is to register presence and transmit an impulse to the master device when movement is detected.
Caution: a maximum of 10 slave devices may be connected to one master device.