# AG3000 SERIES FLANGED MAGMETER









RIGHT METER FOR Irrigation Chemigation Agricultural automation Well usage monitoring Dairy lagoons

meters provide unobstructed flow and are resistant to wear from debris found in ground or surface water. Little maintenance is required because there are no bearings to wear out or propellers to stop turning. Minimal straight pipe requirements allow AG3000 meters to be used in piping configurations where there is little space between the meter and an elbow.

> The standard AG3000 is battery powered with an available pulse output. Both rate and total indication are displayed. Bidirectional flow reading is standard with totals available in forward, reverse, net flow, batch forward flow, and batch reverse flow. Batch totals can be reset. Built-in data logging is available as an option for secure flow logging.

> The **AG3000** Series is a spool-type electromagnetic flowmeter for use in irrigation applications in 3" to 12" pipe. With no moving parts, these

> The AG3000 is also available in either AC or DC powered versions, with battery backup. Pulse output is standard on all models and 4-20mA passive current loop is standard on the AG3000p. In addition, 4-20mA loop, HART protocol, high speed digital, and Modbus® protocol outputs are optional on the externally powered units, depending on model. A power/output cable allows outputs for use with a variety of Seametrics and other displays and controls for remote reading and telemetry applications.

> Rate and total units, pulse scaling, and various other settings are set via the front panel touch-key pad by the user. The remote display model (AG3000r) provides remote access for controlling the meter and viewing readings.

> The AG3000 Series is CE certified and IP68 for burial, or applications where the meter may be under water for prolonged periods of time. All meters are provided with a security seal to protect against unauthorized access. The seal can be broken by an authorized agent, to change units of measure, pulse rate, replace the battery pack, or field install a power/ output cable. The cable is field installed where external power is available and/or an output is needed.


#### **Features**

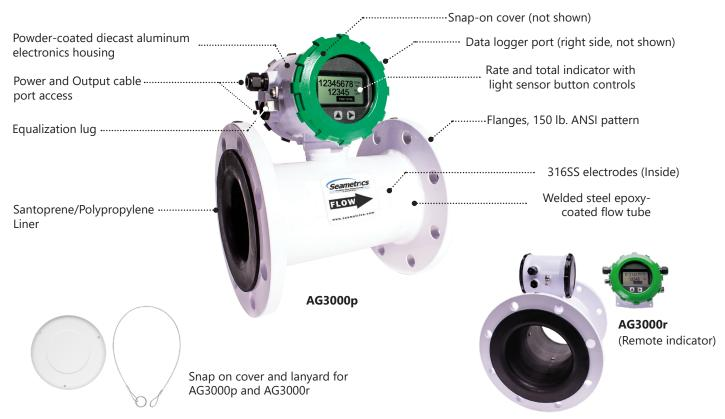
- Easy setup
- Minimal straight pipe
- Mounted or remote rate & total
- Tamper-evident seal
- IP68 rated
- Telemetry ready—for wireless meter reading
- No moving parts
- Free battery at year five with warranty registration

## **Contact Your Supplier**

253.872.0284 seametrics.com








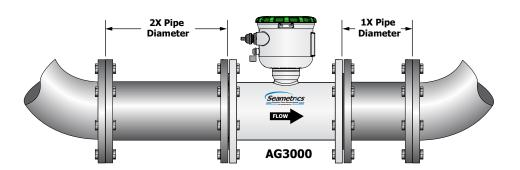


#### **Features**




Quickly and easily change Total Volume Units, Flow Rate Units, Pulse Output Scaling, and many other settings using the two light sensor button controls on the display panel. Built-in Data Logger (Optional)
Bidirectional Flow Reading (Standard)
Pulse Scaled Output (Standard)
4-20mA Output (Optional\*)
HART Protocol Output (Optional\*)
Modbus® Protocol Output (Optional\*)
High Speed Digital Output (Optional\*)
Battery Power (AG3000 battery model only)
External DC Power (Optional\*)
Integrated AC Power Supply (Optional\*)
Remote Display (AG3000r)

\* Some optional items only available on some configurations. See last page for further details.



Minimal straight pipe requirements to ease installation in tight quarters.





# **Specifications**

эрсспіс										
Pipe Sizes		3", 4", 6", 8", 10	", 12"		,					
Flanges		150 lb. ANSI Pattern								
Pressure		150 psi (10.3 bar) line pressure								
Temperature	Operating	10° to 140° F (-	12° to 60° C)							
	Storage	-40° to 158° F (-	-40° to 70° C)							
Accuracy			ing on AG3000p and ow rate of 10 m/sec	d AG3000r (±1.0%	6 AG3000), ±0.02	5% of full-scale flow	v from low flow cutoff			
Low Flow Cut	off	0.5% of maximi	um flow rate							
Material	Body (3" only)	Ductile cast iro	n, powder coated							
	Body (4"-12")	Welded steel, e	poxy-coated							
	Liner (3" only)	Noryl®								
	Liner (4"-12")	Santoprene flar	nge/Polypropylene li	iner body						
	<b>Electronics Housing</b>	Powder-coated	diecast aluminum							
	Electrodes	316 stainless st	eel							
	O-ring (3" only)	EPDM								
Display	Туре	128x64 dot-ma	trix LCD							
	Digits	5 Digit Rate			8 Digit Total					
	Units	Rate Volume U	nits	Rate Time Units	Total Volume Ur	nits				
	Please Note: All AG3000 meters are factory set for gallons per minute (GPM) rate and acre feet total. If other units are required, they can be set in the field.	Gallons Liters Barrels(42 gal) Cubic Feet Cubic Meters	Million Gallons <sup>2</sup> Mega Liters <sup>2</sup> Imperial Gallons Million Imperial Gallons <sup>2</sup>	Second Minute Hour Day	Gallons Gallons x 10 Gallons x 100 Gallons x 1000 Million Gallons Liters Kilo Liters Mega Liters	Barrels (42 gal) Cubic Meters Cubic Meters x 1000 Cubic Feet Cubic Feet x 1000 Second Foot Day Million Cubic Feet	Gallons			
	Bidirectional <sup>1</sup>	Forward Total, I	Reverse Total, Net To	otal, Batch Forwar	d Total, Batch Re	verse Total (Batch to	otals can be reset)			
Power	DC Power	9-36 Vdc @ 250	mA max, 30 mA av	erage						
	Battery Backup (Not for use as primary power)	DC powered units: Two lithium 3.6V 'D' batteries, replaceable. AC powered units: One 9V alkaline battery, replaceable.								
	AC Power (AG3000r and AG3000p only)	85-264Vac, 50/60Hz, 0.12A								
	Battery (AG3000 only)	One lithium 7.2	V 'D' size battery pa	ck, replaceable.						
Scaled Pulse	Signal	Current sinking	pulse, isolated, 36 \	/dc at 10 mA max	(					
Output	Pulse Rates		2.5 ms, 200 pulses/s				eriod with minimum with frequency, 150			
Options	4-20mA Current Loop	Isolated, passiv	e, 24Vdc, 650 Ω max	dimum current loc	op					
	HART/4-20mA	HART protocol	over 4-20mA line							
	High Speed Digital Output (AG3000 & AG3000p only)	Isolated, open	collector, 24 Vdc							
	Serial Communications	Isolated, asynchronous serial RS485 (Reconfigurable for RS232 or 3.3V CMOS), Modbus® RTU protocol (factor selectable)								
Cable	Power/Output Cable	ble 20ft (6m) standard length polyurethane jacketed cable—for power and outputs (lengths up to 200' avail								
	Remote Display Cable (AG3000r)	20ft (6m) standard length polyurethane jacketed cable—for connection between meter and remote display (lengths up to 200' available).								
Conductivity		>20 microSiem	ens/cm							
<b>Empty Pipe D</b>	etection	Hardware/softv	vare, conductivity-ba	ased						
Regulatory		C € (EN 61326)								
Environmenta	al	NEMA 6P, IP68 (10ft (3m) depth, continuously)								

Modbus is a registered trademark of Schneider Electric.

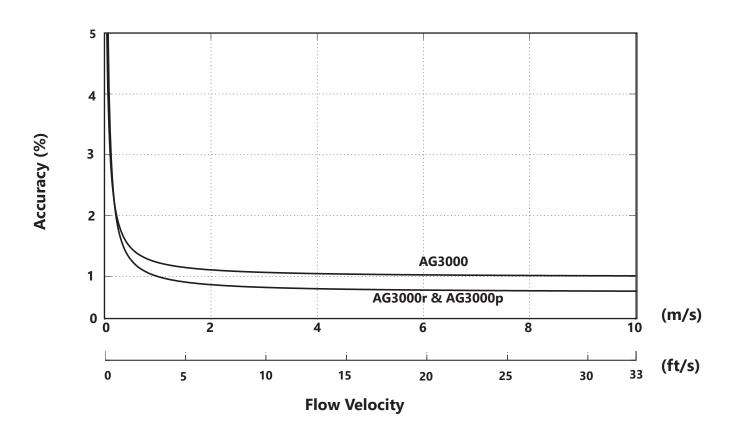
<sup>\*</sup>Specifications subject to change. Please consult our website for the most current data (www.seametrics.com).

<sup>&</sup>lt;sup>1</sup> If forward and reverse flow data needs to be sent to another device, either the Digital or Modbus output is required.

<sup>&</sup>lt;sup>2</sup> Rate Time Unit is available in Day only.



## **AG3000 Accuracy**

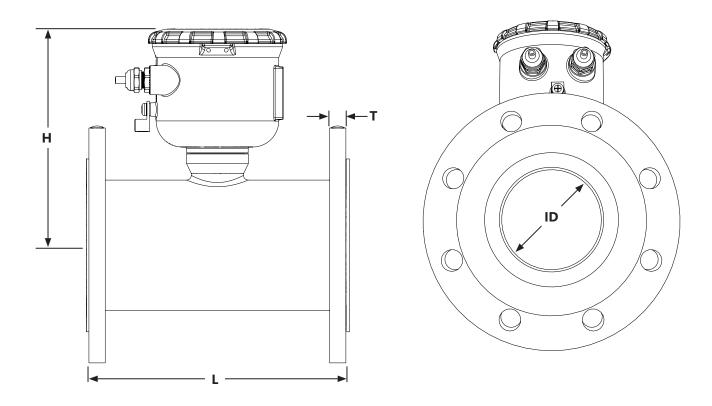


## Flow Rate (3" - 12")

<b>Pipe Size</b> (Inches in diameter)	3"	4"	6"	8″	10"	12"
Max Flow Rate (Gallons/Minute)	723	1285	2891	5140	8031	11565
Cut-off (min) Flow Rate (Gallons/Minute)	3.62	6.43	14.46	25.70	40.15	57.82
Max Flow Rate (Liters/Second)	46	81	182	324	507	730
Cut-off (min) Flow Rate (Liters/Second)	0.23	0.41	0.91	1.62	2.54	3.65
Max Flow Velocity (Meters/Second)	10	10	10	10	10	10



### **Dimensions - AG3000**



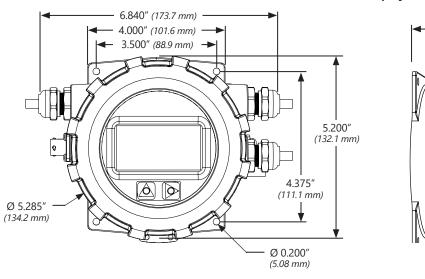
AG3000	l	-	н		т		ID		Shipping Weight	
Meter Size	inch	mm	inch	mm	inch	mm	inch	mm	lbs	Kg
3″	12.25	311.15	7.08	179.8	.68	17.25	2.6	66.04	38	17
4"	10.24	260	8.3	211	.62	15.7	3.12	79	33	15
6"	12.27	312	9.1	231	.69	17.5	5.05	128	49	22
8"	14.24	362	10.1	257	.69	17.5	6.44	164	70	32
10"	18.18	462	11.2	284	.69	17.5	8.61	219	130	59
12"	19.68	500	12.2	310	.81	20.6	10.55	268	170	77
Flanges	Standa	rd ANSI	150 lb. dı	rilling					Cable 1 lb.	

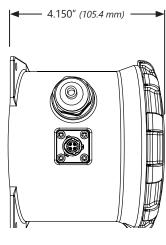


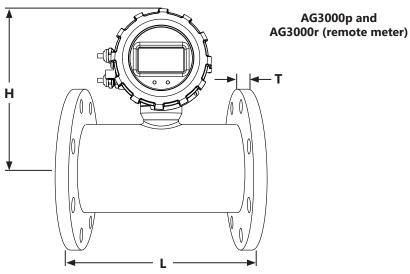
## **Dimensions - AG3000r and AG3000p**

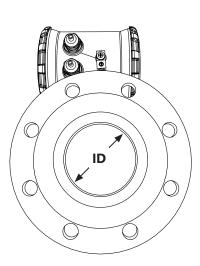
#### AG3000r (remote display)

AG3000p and









	L		L H			т		ID		Shipping Weight			
AG3000 Meter Size					•		טו		AG3000p		AG3000r		
Weter Size	inch	mm	inch	mm	inch	mm	inch	mm	lbs	Kg	lbs	Kg	
3" *	12.25	311.15	7.95	201.9	.68	17.25	2.6	66.04	39	17.5	40	18	
4"	10.24	260	8.6	218	.62	15.7	3.12	79	34	15.5	43	19.5	
6"	12.27	312	9.4	239	.69	17.5	5.05	128	50	22.5	59	27	
8"	14.24	362	10.4	264	.69	17.5	6.44	164	71	32	78	35	
10"	18.18	462	11.5	292	.69	17.5	8.61	219	130	59	135	61	
12"	19.68	500	12.5	317	.81	20.6	10.55	268	170	77	175	79	
Flanges	Flanges Standard ANSI 150 lb. drilling										e 1 lb.		

<sup>\*</sup> Add 8lbs (3.5kg) for remote display. 3" Only.



### **How to Order Worksheet**

			4 5	6	7				
AG3000									
AG3000p									
AG3000r									
2 Style: F1 = 150 lb ANSI Pattern 3 Power: D1 = DC 60Hz, D2 = DC 50Hz A1 = AC 60Hz, A2 = AC 50Hz BX = Battery 4 Outputs: X = No optional output L = 4-20mA S = Modbus® H = HART/4-20mA G = Digital									

_	play)	Size	e	2 Style	3 Power	Qptional Output <sup>2</sup> (The AG3000 comes standard with one pulse output)	5 Optio	ns		ower/Output Cable - 6 conductor select one)
	Dis	-0300	3″	-F1	-D1	-X (requires single cable for DC power & output)	-XX	None	-0000	No Cable (customer will supply)
O.		-0400	4"		-D2	-L (requires single cable for DC power & output)	-01	Data Logger	<u>Single</u>	<u>Dual</u>
63	rate	-0600	6"			-H (requires single cable for DC power & output)			-006S	-006D 6 meter (20 ft)
	gra	-0800	8"			-S (requires dual cable for DC power & output)			-015S	-015D 15 meter (50 ft)
,	nte		-			-G (requires dual cable for DC power & output)			-030S	-030D 30 meter (100 ft)
	5	-1000	10"		-BX	-X (requires single cable for pulse output)			-045S	-045D 45 meter (150 ft)
		-1200	12″						-060S	-060D 60 meter (200 ft)

lay)	1) Size		2 Style	3 Power <sup>1</sup>	Qptional Output <sup>2</sup> (The AG3000p comes standard with 4-20mA and one pulse output)	5 Optio	ns	DC Power/Output Cable - 8 conductor (Must select one)
AG3000p (Integrated Display)	-0400 2 -0600 6 -0800 8	4" 5"	-F1	-D1 -D2	-X (requires single cable for DC power & output) -H (requires single cable for DC power & output) -S (requires dual cable for DC power & output) -G (requires dual cable for DC power & output) -X (requires single cable for output)	-XX -01	None Data Logger	-0000 No Cable (customer will supply)  Single Dual  -006S -006D 6 meter (20 ft)  -015S -015D 15 meter (50 ft)  -030S -030D 30 meter (100 ft)  -045S -045D 45 meter (150 ft)
(Int	-1200 1	12"		-A2	<ul> <li>-H (requires single cable for output)</li> <li>-S (requires single cable for output)</li> <li>-G (requires single cable for output)</li> </ul>			-060S -060D 60 meter (200 ft)

<u> </u>	Size	2 3 4  Optional Output <sup>2</sup> (The AG3000r comes standard with one pulse output)		5 Options	6 DC Power/Output Cable - 6 conductor (Must select one)	7 Remote Display Cable - 6 conductor (Must select one)	
000r Display)	-0300 3"	-F1	-D1	<ul> <li>-X (requires single cable for DC power and output)</li> </ul>	-XX None	-0000 No Cable (customer will supply)	-006 6 meter (20 ft)
00 Si	-0400 4"		-D2	-L (requires single cable for DC power	-01 Data Logger	, , , , , , , , , , , , , , , , , , , ,	-015 15 meter (50 ft)
000	-0600 6"			and output)		Single Dual	-030 30 meter (100 ft)
18 8	-0800 8"			<ul> <li>H (requires single cable for DC power and output)</li> </ul>		-006S -006D 6 meter (20 ft)	-045 45 meter (150 ft)
A E				-S (requires dual cable for DC power		-015S -015D 15 meter (50 ft)	-060 60 meter (200 ft)
AG30 (Remote	-1000 10"			and output)	]	-030S -030D 30 meter (100 ft)	
🖺	-1200 12"		-A1	-X (requires single cable for output)		-045S -045D 45 meter (150 ft)	
			-A2	-L (requires single cable for output)		-060S -060D 60 meter (200 ft)	
				-H (requires single cable for output)			
				-S (requires single cable for output)			

 $Modbus\ is\ a\ registered\ trademark\ of\ Schneider\ Electric.\ Viton\ is\ a\ registered\ trademark\ of\ DuPont\ Corporation.$ 

Note: All AG3000 meters are factory set for gallons per minute (GPM) rate and gallons total. If other units are required, they can be programmed in the field.

<sup>&</sup>lt;sup>1</sup> AC meters come with a 1.8 meter (6 ft) AC power cable.

<sup>&</sup>lt;sup>2</sup> You can choose up to one additional output on powered meters only.